#### **REVIEW ARTICLE**

## Consideration of the bioavailability of metal/metalloid species in freshwaters: experiences regarding the implementation of biotic ligand model-based approaches in risk assessment frameworks

Heinz Rüdel • Cristina Díaz Muñiz • Hemda Garelick • Nadia G. Kandile • Bradley W. Miller • Leonardo Pantoja Munoz • Willie J. G. M. Peijnenburg • Diane Purchase • Yehuda Shevah • Patrick van Sprang • Martina Vijver • Jos P. M. Vink

Received: 15 July 2014 / Accepted: 18 February 2015 / Published online: 8 March 2015 © Springer-Verlag Berlin Heidelberg 2015

**Abstract** After the scientific development of biotic ligand models (BLMs) in recent decades, these models are now considered suitable for implementation in regulatory risk

assessment of metals in freshwater bodies. The BLM approach has been described in many peer-reviewed publications, and the original complex BLMs have been applied in prospective

Responsible editor: Céline Guéguen

**Electronic supplementary material** The online version of this article (doi:10.1007/s11356-015-4257-5) contains supplementary material, which is available to authorized users.

H. Rüdel (\subseteq)

Fraunhofer Institute for Molecular Biology and Applied Ecology (Fraunhofer IME), Auf dem Aberg 1, 57392 Schmallenberg, Germany e-mail: heinz.ruedel@ime.fraunhofer.de

C. Díaz Muñiz

Cantabrian Basin Authority, Spanish Ministry of Agriculture, Food and Environment, 33071 Oviedo, Spain e-mail: cdiaz@chcantabrico.es

H. Garelick · L. Pantoja Munoz

Department of Natural Sciences, Middlesex University, The Burroughs, London NW4 4BT, UK

H. Garelick

e-mail: h.garelick@mdx.ac.uk

L. Pantoja Munoz

e-mail: l.pantojamunoz@mdx.ac.uk

N. G. Kandile

Faculty of Women, Chemistry Department, Ain Shams University, Heliopolis, Cairo 11757, Egypt e-mail: nadiaghk@hotmail.com

B. W. Miller

United States Environmental Protection Agency, National Enforcement Investigations Center, PO Box 25227, Denver, CO 80225, USA

e-mail: Miller.BradleyW@epa.gov

### W. J. G. M. Peijnenburg

National Institute for Public Health and the Environment, Center for Safety of Substances and Products, Bilthoven, The Netherlands e-mail: willie.peijnenburg@rivm.nl

W. J. G. M. Peijnenburg · M. Vijver

Institute of Environmental Sciences (CML), Faculty of Science, University Leiden, Leiden, The Netherlands

M. Vijver

e-mail: Vijver@cml.leidenuniv.nl

#### D. Purchase

Department of Natural Sciences, School of Science and Technology, Middlesex University, The Burroughs, London NW4 4BT, UK e-mail: d.purchase@mdx.ac.uk

Y. Shevah

Consulting Engineers and Planners Ltd, 7 Giborey Israel St., 425407 Netanya, Israel e-mail: ysheva@gmail.com

P. van Sprang

ARCHE, Stapelplein 70, Box 104, 9000 Ghent, Belgium e-mail: patrick.vansprang@arche-consulting.be

J. P. M. Vink

Deltares Foundation, Princetonlaan 6-8, 3584 CB Utrecht, The Netherlands e-mail: Jos.Vink@deltares.nl



risk assessment reports for metals and metal compounds. BLMs are now also recommended as suitable concepts for the site-specific evaluation of monitoring data in the context of the European Water Framework Directive. However, the use is hampered by the data requirements for the original BLMs (about 10 water parameters). Recently, several user-friendly BLM-based bioavailability software tools for assessing the aquatic toxicity of relevant metals (mainly copper, nickel, and zinc) became available. These tools only need a basic set of commonly determined water parameters as input (i.e., pH, hardness, dissolved organic matter, and dissolved metal concentration). Such tools seem appropriate to foster the implementation of routine site-specific water quality assessments. This work aims to review the existing bioavailability-based regulatory approaches and the application of available BLMbased bioavailability tools for this purpose. Advantages and possible drawbacks of these tools (e.g., feasibility, boundaries of validity) are discussed, and recommendations for further implementation are given.

**Keywords** Bioavailability · Biotic ligand model · Metals · Quality standards · Surface water monitoring · Copper · Nickel · Zinc

#### Introduction

Development of concepts for the consideration of metal bioavailability

Metals and metal compounds may be a threat to living organisms and processes in the environment. They are a specific group of substances in the context of chemical risk assessment and monitoring because they are present in surface waters naturally due to geochemical processes. Some metals are even essential elements for organisms, and previous research has demonstrated that the availability and toxicity of metals toward organisms can strongly depend on local aquatic conditions. There is extensive peer-reviewed literature demonstrating that metal toxicity in waters is poorly correlated with total metal concentrations (e.g., Erickson et al. 1996; Paquin et al. 2002; Peijnenburg et al. 2002; Vink 2002; Erickson 2013), and it has been recognized that only a portion of the total amount of metal in the environment can actually be taken up by organisms and subsequently induce adverse effects.

This recognition has led to the development of both analytical and modeling techniques for the determination of the concentrations of metal species that cause toxicity such as voltammetry and resin equilibration as analytical approaches (Tessier and Turner 1995) or the free-ion activity model (FIAM; Morel 1983; Campbell 1995). The basic assumption

of the FIAM is that the toxicity of a metal varies with its chemical speciation. In general, toxicity closely correlates with the free (i.e., the non-complexed) metal ion (Vink 2009). However, in some cases, other species (or oxidation states) of the metal may contribute to toxicity.

The effect of water physico-chemistry on metal toxicity is related to metal bioavailability. A metal is considered bioavailable when it is free for uptake by an organism and can react with its metabolic machinery, which may result in a toxic effect (Campbell et al. 1988; Newman and Jagoe 1994). The main idea behind the bioavailability concept is that the toxic effect of a metal does not only depend on the total (or dissolved) concentration of that metal in the surrounding environment but also on the complex interactions between physico-chemical and biological factors.

The development of the FIAM (Morel 1983; Campbell 1995) recognized that coexisting protons and cations (e.g., Ca<sup>2+</sup>, Mg<sup>2+</sup>, K<sup>+</sup>, Na<sup>+</sup>) affect metal accumulation and toxicity by competing for toxic action sites independent of metal species (Zitko and Carson 1976; Plette et al. 1999; De Schamphelaere et al. 2005; Kalis et al. 2006). For example, cations were assumed to reduce toxicity in fish by competing with toxic metal ions for binding sites on gills or other biological surfaces (Erickson 2013).

On this basis, two distinctly different approaches have been developed to predict metal bioavailability in aquatic environments. One is the equilibrium modeling (e.g., the biotic ligand model, BLM; Di Toro et al. 2001; Campbell and Fortin 2013). Alternatively, metal bioavailability is estimated based on biodynamic modeling (e.g., the DYNBAM model; Luoma and Rainbow 2005; Rainbow 2007).

The BLM aims to predict how dissolved metals interact with, and eventually affect, aquatic organisms. The epithelial surface of the organism, including the so-called biotic ligand (BL), is assumed to be in equilibrium with the ambient water, and the biological response (metal uptake/toxicity) is predicted on the basis of the concentration of the metal-biotic ligand complex (M-BL). The main idea behind the BLM concept is that the toxic effect of a metal does not only depend on the activity of that metal in the surrounding environment and the complex interaction between physico-chemical and biological factors but also on the activity of ions competing for the same biotic ligand. Thus, the same metal activity does not result in the same degree of toxic effect under all environmental conditions.

The BLM approach was originally developed to predict acute (short-term) toxicity to fish (Pagenkopf 1983; Di Toro et al. 2001; Paquin et al. 2002) based on a combination of existing chemical, toxicological, biological, and physiological data. More recently, and specifically in Europe, the focus has shifted toward predicting chronic toxicity (i.e., not only effects on survival but also on growth and reproduction) to aquatic organisms belonging to different trophic levels such as algae,



invertebrates, and fish. This seems necessary if the BLMs are to be used in the framework of chemicals risk assessment in Europe (REACH, EC 2006) or for the setting of Environmental Quality Standards (EQSs) for metals for the EU Water Framework Directive (WFD; EC 2000; EU 2013).

An important assumption of the BLM approach is that metal toxicity can be predicted on the basis of waterborne exposures and that metals in food can be ignored. However, chronic BLMs implicitly include the dietary exposure route, too. Based on this implication and on studies demonstrating that the contribution of dietary metal to the overall toxicity value is rather small, an EU expert panel (SCHER 2010) concluded that the relative importance of uptake pathways other than the free ionic form of metals can be considered to be of minor importance.

In contrast, the biodynamic approach considers uptake of metals from both the ambient water and the ingested solids, and also takes into account metal loss (excretion; elimination of fecal matter; Luoma and Rainbow 2005). However, due to its complexity the biodynamic approach seems not applicable for routine assessments of specific sites.

## Consideration of metal bioavailability in regulatory frameworks

Despite the large body of evidence on the effect of water chemistry on metal toxicity generated over the past 30 years, only few regulatory systems have taken this knowledge into account. This is due in part to a lack of quantitative tools. However, the BLM concept has gained interest from the academic, industrial, and regulatory communities as this (conceptual) model is able to predict metal toxicity by integrating the most important effects of water chemistry. BLMs reflect the latest scientific knowledge and integrate decades of work regarding metal speciation, accumulation, toxicity, and physiology (Paquin et al. 2002; Erickson 2013). In addition, efforts are made to develop user-friendly BLM-based bioavailability tools that are fit for use by non-expert water managers and environmental risk assessors.

Several regulatory authorities worldwide have developed or currently are developing methods to derive quality targets like EQSs for surface waters and to evaluate the potential environmental risks of metals and other substances. However, EQS derivation and the risk assessment of metals in the water compartment are still predominantly based on total or dissolved metal concentrations (Bergman and Dorward-King 1997; Janssen et al. 2000; Sigg 2014), although it has been extensively demonstrated that neither total nor dissolved concentrations of metals are good predictors of their potential effects on ecosystems. Indeed, the physicochemistry of water, described by characteristics such as dissolved organic carbon (DOC), pH, and hardness can modify

the toxicity of metals by several orders of magnitude. In this context, BLMs are now used for risk assessment and management (e.g., Zinc EU RAR 2010, Nickel EU RAR 2008, Copper RAR 2008).

Currently, BLMs are only available for a limited number of metals (e.g., Cu, Ni, Zn, or Ag) and are not widely accepted by regulatory agencies. In 2007, the United States Environmental Protection Agency (US EPA) recommended that aquatic life criteria incorporate the use of a BLM, but only for Cu and only in freshwater (US EPA 2007a). While the US EPA approved the use of the Cu BLM because it represents the "best available science," state and federal agencies may choose not to use the BLM. In Europe, some countries (e.g., UK, France) tested the use of BLM-based bioavailability tools for deriving region-specific PNECs (predicted no effect concentrations), e.g., considering regional water conditions (David et al. 2011). Moreover, a recently launched guidance document (EC 2011) encourages the derivation of BLM-based EQSs for priority metals and metal compounds to allow compliance checking for specific local situations in the context of the EU WFD (EC 2000). Consequently, a recently released revision of the WFD EOS directive states for two metals (Pb, Ni) EOS based on bioavailable concentrations (2013/39/EU, EU 2013; to be implemented till the end of 2015). To this end, efforts are made to adapt the originally complex BLMs to allow the use by risk managers by providing easy-to-use BLM-based bioavailability tools based on the full BLM (e.g., Bio-met 2011; PNEC.pro 2013).

The current work aims to review available bioavailability-based regulatory approaches and the application of proposed BLM-based bioavailability tools for this purpose. Advantages and possible drawbacks of these tools (e.g., feasibility, boundaries of validity) are discussed and recommendations for an informed use are given. This paper is the first outcome of the project "Consideration of bioavailability of metals/metal compounds in the aquatic environment" supported by the IUPAC "Division of Chemistry and the Environment" (#2011-060-1-600).

## Bioavailability approaches to be covered

Based on the increasing knowledge of factors which influence metal bioavailability, different approaches were developed (Table 1). Here, we focus on mature concepts which are already used (or are expected to be used in the near future) in regulatory contexts. Full or complex BLMs provide sound assessment of metal bioavailability but require a high number of measured water quality parameters as input. Moreover, most BLM programs are proprietary software and often require expert knowledge.

A major obstruction for a widespread, practical use, and implementation of BLMs is the conceptual complexicity,

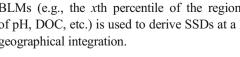


Table 1 Different approaches for consideration of metal bioavailability in aquatic systems

Approach	Basis	Monitoring requirements	Example
Full or complex BLM (partly including chemical speciation models)	Consideration of metal speciation and interactions between metal ions, organic matter content, particles, and abiotic and biological ligands	Dissolved target metal concentration, pH, concentrations of major cations and anions, DOC, suspended particles, temperature, others	Cu-BLM (Copper RAR 2008)
User-friendly BLM-based bioavailability tools	Simplification of the complex BLM, based on calculations with complex BLM or based on transfer functions; validated against the complex BLM	Minimum: dissolved target metal concentration, DOC concentration, pH, hardness (e.g., as Ca concentration) and concentration; optional: Mg, Na concentrations	Bio-met (2011), M-BAT (WFD-UKTAG 2012) PNEC.pro (2013)
Simplified bioavailability approaches	E.g., organic matter/DOC related assessments or hardness banding	Dissolved target metal concentration, hardness, or DOC concentration depending on approach	Hardness banding of Cd EQS for EU WFD (directives 2008/105/EC, EC 2008, and 2013/39/EU, EU 2013)

requiring advanced chemical speciation calculations (e.g., Tipping 1994) and normalization procedures with toxicity data. Moreover, "full" BLMs require a large number of measured input parameters, some of which are not readily available in standard monitoring programs. For this reason, user-friendly bioavailability tools were developed in recent years. Often, but not always, these tools are based on simplifications of the available "full" original BLMs. This is achieved by applying fixed values for the least relevant BLM parameters or exclusion of these parameters (Vijver et al. 2008). Other approaches apply empirical equations (transfer functions) to correlate water parameters and metal toxicity. Such bioavailability tools allow assessments by requiring only a few additional parameters in addition to the dissolved metal concentration (<0.45-um filtered fraction) which serves as an approximate of the bioavailable metal fraction (Table 1). Simplified bioavailability approaches are applied in cases where metal bioavailability is dominated by one parameter (e.g., hardness in case of cadmium).

BLMs are metal and organism specific, requiring the incorporation of empirically determined metal-binding constants and intrinsic metal sensitivity of different biological species. The full BLMs that have been developed for, e.g., Cu, Ni, and Zn have been accepted as the basis for the aquatic risk assessment of these metals in the EU (Zinc EU RAR 2010, Nickel EU RAR 2008, Copper RAR 2008). The bases of these risk assessments are validated applications of the BLMs to calculate site-specific species sensitivity distributions (SSDs). In a subsequent step, either site-specific SSDs are integrated toward larger geographic scales (regional, national) or a preset percentile of the required input parameters for the BLMs (e.g., the xth percentile of the regional distribution of pH, DOC, etc.) is used to derive SSDs at a higher level of geographical integration.





#### Overview of BLM literature

## General BLM literature

In this section, recent BLMs' developments and their applications to study metal toxicity are reviewed. Over the past decade, a number of BLMs, for both acute and chronic exposures, have been improved and applied to study metal toxicity of different trophic levels (see comprehensive list of publications in Table S1, Electronic Supplementary Material). Several reviews covered the genesis of the BLM approach for addressing impacts of exposure water chemistry and discussed challenges (e.g., Niyogi and Wood 2004; Slaveykova and Wilkinson 2005).

Cu remains the most studied metal followed by Zn and Cd. BLMs have also been adapted to predict metal toxicity of Ag, Ag nanoparticles, Hg, Pb, Ni, Mn, Co, Tl, U, as well as multimetal exposures (see Table S1 in the Electronic supplementary material). By applying BLMs it was demonstrated that Al<sup>3+</sup> competed with Cu<sup>2+</sup> (Chappaz and Curtis 2013) and Ni<sup>2+</sup> (Worms and Wilkinson 2007) for the same binding sites, but very few studies applied BLMs directly to investigate the toxicity of trivalent cations. Recently, using a freshwater alga (Chlamydomonas reinhardtii) Crémazy et al. (2013) found that a BLM could be applied to accurately predict the uptake of Sc only at pH values below 6.5.

The studies confirmed that water quality parameters such as DOC (or dissolved organic matter, DOM), pH, alkalinity, water hardness, sulfide, and thiosuphide ions significantly affect metal toxicity. Physico-chemistry, exposure time (Hatano and Shoji 2010), and bioaccumulation kinetics of metals (Veltman et al. 2010) have also been incorporated into the models in order to improve their accuracies.

The limnic organisms that have been studied were predominantly Chlamydomoas sp. (representing microalgae), lemna (aquatic plants), *Oncorhynchus mykiss* (fish), and *Daphnia sp.* (invertebrates). A small number of studies were also carried out on molluscs. Cross-species application of BLM has been demonstrated (e.g., Casares et al. 2012; Schlekat et al. 2010). The use of gill cell lines to study silver toxicity in rainbow trout (Zhou et al. 2005) and copper effects in blue crab (Paganini and Bianchini 2009) promise a cost-effective in vitro alternative to using live animals.

BLMs have been applied to assess freshwater quality in Japan (e.g., Hayashi 2013), South and Central America (e.g., Natale and Leis 2008; Villavicencio et al. 2011; Casares et al. 2012), North America (e.g., Khan et al. 2012), certain European countries (e.g., Croatia; Vukosav et al. 2014), and the European Union (e.g., van Sprang et al. 2009). The application of BLM as an evaluative tool has clearly been demonstrated and it continues to serve as a useful interface among scientific disciplines and regulatory authorities as outlined by Paquin et al. (2002).

In the estuarine and marine environment, BLMs have been applied to assess Ag, Cu, and Zn toxicity (Table S1 in the Electronic supplementary material) where salinity and the availability of food appeared to significantly affect the metal toxicity (e.g., Leaes Pinho and Bianchini 2010). In addition to gills, in marine organisms also sites involved in osmotic and ionoregulation in other tissues should be considered as biotic ligands (Bianchini et al. 2005; Blanchard and Grosell 2005; de Polo and Scrimshaw 2012). Due to such differences, BLMs for marine species will not be covered in this paper.

Special aspects of metalloids for application of BLM/bioavailability-based tools

Metalloids are elements found in groups 13–17 in the periodic table and may act as metals and non-metals depending on their physical and chemical conditions. B, Si, Ge, As, Sb, Te, Po, and At are all considered metalloids. Most of these metalloids are toxic in high concentrations (with the exemption of Si). However, Ge, Te, Po, and At are typically present in very low levels in the environment. The deficiency of B is by far more critical that its toxicity to most organisms (Nielsen 1991; Sposito 2008). Therefore, the metalloids which are important to consider as relevant in terms of environmental health are As and Sb (Sun 2011).

Originally, the application of the BLMs has been aimed at improving the prediction of safe environmental concentrations of metals as function of up to ten specific water parameters (Slaveykova and Wilkinson 2005). However, while some metalloids induce toxicological effects in water-based organisms similar to metals, the application of the BLM concept to predict safe environmental concentrations of important metalloids seems less appropriate. This is because some parameters that are important for trace metal cations have not been shown

to be influential in the partitioning of trace metalloids (Lombi and Holm 2010).

There are two major differences between metals and metalloids. Firstly, metalloids are mainly present in the environment as negatively charged oxyanions; as such, these anions behave differently from metal cations under some principles of the BLM such as pH and cation competition. This behavior applies to any toxic oxyanion present in the environment, e.g., selenate, selenite, chromate, and dichromate (Kinraide 2003). In contrast to the BLM assumptions, redox potential and the reactive sorbents (clay minerals, Al, Fe, and Mn oxides) in solids (sediment, suspended particulate matter, and soil) are key factors in controlling the partitioning, speciation, and bioavailability of the metalloid elements B, Si, As, and Sb (Lombi and Holm 2010; Sun 2011; Liu et al. 2011). Cell membranes are in general negatively charged; the presence of cations in the media can change the charge in the membrane and thus cause an increase in anion surface attraction (Kinraide 2006; Wang et al. 2011). Therefore, the inclusion of the surface membrane potentials in availability models could improve our understanding of metalloids toxicity in the future and should represent a robust approach in the prediction of metalloid toxicity (Zhou and Wang 2011; Wang et al. 2008). The effect of the presence of competing cations on the bioavailability of metalloid oxyanions is not known; however, other oxyanions such as phosphates, in the particular case of arsenate, have shown to impact on bioavailability and therefore on toxicity (Levy et al. 2005). The second difference to metals is that some metalloids are present as uncharged molecules (e. g., As(OH)<sub>3</sub>, Sb(OH)<sub>3</sub>, and B(OH)<sub>3</sub>). These toxic molecules are very similar in structure to glycerol and other uncharged molecules and, consequently, aquaporins and aquaglyceroporins facilitate their transport across cell membranes (Jahn and Bienert 2010).

Metal nano-particles and application of BLM/bioavailability tools

In this section, the application of BLM for the effect assessment of nanoparticles (NPs; size <100 nm for all dimensions) is discussed. Although a large number of publications are dealing with effects of NPs, only a few consider BLMs. In general, bioavailability models are assumed to be appropriate tools for estimating NPs bioavailability and toxicity. However, there is also the common view that the application of bioavailability models to NPs will require further experimental and modeling development (Fabrega et al. 2011; Reidy et al. 2013).

Metal NPs, including copper oxide, iron oxide, zinc oxide, titanium dioxide, silver, and gold NPs, are used across a wide variety of industries and within thousands of consumer products (Mytych and Wnuk 2013; Arora et al. 2012). Characterization of NPs is required not only for the manufacturing and application



of NPs but also to understand their hazards and risks. There is a lack of more fundamental understanding related to the mechanism of NPs toxicity. Most NPs may be bioaccessible since it is known that particles <100 nm can enter cells (Mytych and Wnuk 2013). However, it is not yet clear what physicochemical properties have the greatest influence on the free ion activities of metal NPs and thus their bioavailability. Further questions are whether the assumptions that aqueous phase chemistry is at equilibrium and that uptake and flux across the membrane is rate limiting are valid (Fabrega et al. 2011; Xiu et al. 2011). BLM calculations may be helpful for studying those influences.

In a recent study by Kennedy et al. (2012), the effects of 20- and 100-nm silver NPs to zooplankton in the presence and absence of DOC were investigated. The authors report a decrease of acute toxicity of Ag NPs with larger size and higher DOC concentration. The decrease in toxicity after DOC additions was greater for the 20-nm particle (2.5- to 6.7-fold). Interestingly, the correlation of the effects with the NPs surface area was better than that for the NPs mass in tests without DOC as compared to experiments with DOC. Under all conditions tested, the dissolved Ag in the test suspensions was the best predictor of the acute toxicity. Calculations based on this dissolved Ag fraction in the Ag NPs suspensions with a BLM which considers sulfides, chlorides, DOC, Ca<sup>2+</sup>, Mg<sup>2+</sup>, and Na<sup>+</sup> were consistent with the observed effects. However, this outcome contradicts data by Choi et al. (2009) who reported that a BLM could not help explaining Ag NPs toxicity to nitrifying bacteria on base of dissolved Ag ions. The difference may be explained by the different organisms used or the different test solutions applied. Further BLM-supported investigations are required to explain effects of Ag (and other) NPs in aqueous solutions.

## Relevant metal bioavailability/BLM approaches in regulations

## General remark

In the concept of the EU WFD (EC 2000), an EQS is derived as an overall quality standard (QS), thus considering the protection goals water phase organisms, sediment organisms, prevention of secondary poisoning of predators by prey, and drinking water. Then, the lowest QS of these protection goals is chosen as the respective EQS. The BLM-based QS is only related to the QS<sub>freshwater, eco</sub> (= PNEC), the QS to protect the aquatic community exposed via exposure in the water phase. The overall EQS which considers all protection goals may be lower than the QS<sub>freshwater, eco</sub>. The maximum value of the calculated QS (e.g., derived from a user-friendly BLM-based bioavailability tool) is determined by the lowest QS derived for the other protection goals (e.g., secondary poisoning).

Thus, it has to be decided on a case by case basis if other compartments or other protection goals are more relevant (i.e., more sensitive) for EQS setting (Hommen and Rüdel 2012). In the following, the term  $QS_{local}$  will be used for outputs from the BLM/BLM-based bioavailability tools.

## Europe

In the European Union, there are two major fields of BLM applications in regulations. First, BLMs are used in the risk assessment of chemicals. For a number of metals, risk assessment reports (RAR) were prepared under the former Existing Substances Regulation (EEC 793/93), e.g., for Zn (Zinc EU RAR 2010), Ni (Nickel EU RAR 2008), and Cu (as voluntary RAR by industry stakeholders, Copper RAR 2008). One major conclusion in the RARs was that only by consideration of site-specific bioavailability, metal ions concentrations, and effects of metals on aquatic organisms became clearly correlated. While the data base for the BLM development is described in detail in the RARs, the BLM software with the complete models are proprietary and not freely available. Under the new EU chemicals management regulation REACH (Regulation EC 1907/2006; EC 2006), BLM may also be used for risk assessment. The BLM approach is covered in a guidance document on the environmental risk assessment for metals and metal compounds (ECHA 2008). This guide asks for expressing the effect data preferentially on a "bioavailable" basis in cases where ambient dissolved metal concentrations are reported and chronic BLMs have been validated.

The second field where BLMs are applied in European regulations is the surface water monitoring according to the WFD (EC 2000). The subsequent directives of the WFD (2008/105/EC, EC 2008, now to be replaced by directive 2013/39/EU, EU 2013), state that in case of metals the EQS refers to the dissolved concentration (0.45 µm membrane-filtered). When assessing the monitoring results against the EQS, Member States may take into account the natural background concentrations for metals as well as water quality parameters like hardness, pH, or others that affect metal bioavailability. In case of cadmium, the measurement of hardness is mandatory for directives 2008/105/EC and 2013/39/EU. For two metals (Pb and Ni), EQSs that are based on bioavailable concentrations were derived (2013/39/EU, EU 2013; to be implemented till end of 2015). The current knowledge on metal bioavailability is described in a technical guidance document for the derivation of new EQS (EC 2011). To support implementation of bioavailability-based assessments, easy-touse BLM-based bioavailability tools were developed (currently for Cu, Ni, and Zn; e.g., Bio-met 2011; PNEC.pro 2013).

BLMs were derived for a range of water characteristics. Tests reveal that most water types found in Europe are covered (Table 2, derived from Vijver et al. 2008). For example, water types I–III cover about 90 % of freshwaters in The Netherlands,



**Table 2** Chemical characteristics of different water types applied for BLM assessments (average and standard deviation; values given between brackets are number of locations/number of observations; Vijver et al. 2008)

Water type description	Water type	DOC (mg/L)	pH (-)	Ca (mg/L)	Mg (mg/L)	Na (mg/L)	Cl (mg/L)	Alkalinity (mg/L)
Large rivers	I	3.1±0.9 (12/926)	7.7±0.2 (12/4024)	70.0±4.8 (11/26)	9.1±1.9 (11/26)	25.5 (2/2)	55.5 (2/2)	120 (2/8)
Canals, large lakes, and small lakes	II	8.4±4.4 (16/425)	8.1±0.4 (15/443)	56.6±15.8 (8/13)	19.5±5.5 (6/9)	65.8 (7/7)	120 (7/7)	128 (6/9)
Streams and brooks	III	18.2±4.3 (3/12)	$7.4\pm0.1\ (5/401)$	75.8±39 (5/58)	8.5±0.4 (3/56)	58.4 (3/8)	102 (3/8)	151 (1/4)
Ditches	IV	27.5±12.2 (4/7)	$6.9\pm0.8$ (4/7)	86.7±28 (4/7)	31.9±5.6 (1/4)	60.5 (4/4)	115 (4/4)	265 (1/4)
Sandy spring	V	2.2±1.0 (1/4)	6.7±0.1 (1/4)	20.3±0.4 (1/4)	6.7±0.4 (1/4)	17.0 (1/4)	31 (1/4)	8.6 (1/4)
Small acid ponds	VI	17.3±4.4 (7/22)	$5.1\pm0.8~(7/22)$	1.5±0.9 (7/22)	$0.8\pm0.3~(7/22)$	3.7 (1/3)	7.0 (1/3)	0.27 (1/4)

DOC dissolved organic carbon, alkalinity CaCO3 concentration

and types IV–VI cover the remaining 10 %. The latter typically represent more extreme freshwater sites. However, some specific surface waters, e.g., those having extreme water hardness or extreme acidity, are outside the verified boundaries of the currently applied BLMs and the bioavailability tools based on them.

#### **USA**

The United States Environmental Protection Agency (US EPA) is one of several federal agencies tasked with protecting water quality under the Clean Water Act and is specifically tasked with implementing pollution control programs. The BLM is currently accepted by the US EPA as an acceptable model for use by risk assessors to develop aquatic life criteria for copper in freshwater (US EPA 2007a). The US EPA's Scientific Advisory Board initially reviewed the BLM (US EPA 2000) and proposed it is suited to be used for copper and silver in both freshwater and saltwater bodies. However, it was later ruled that the model was not acceptable for use in saltwater bodies (US EPA 2003).

In the USA, the 1972 Clean Water Act section 304(a)(1) requires the US EPA to develop and publish criteria for water quality that reflect the latest scientific knowledge to provide guidance to states and tribal nations. The criteria concentrations (1) are not legally enforceable unless adopted by states/ tribes or specifically superseded by other federal regulations, (2) are the basis for regulatory control of pollutant discharges to the waters of the USA, and (3) states may consider the economic and technical implications of the established criteria. If recommendations from the US EPA are not adopted, the states/tribes are required to adopt other water quality criteria that are scientifically valid. Because the US EPA is obligated by the Clean Water Act to establish criteria based upon the latest scientific knowledge, the use of the BLM for copper was accepted via recommendations made in the 1985 Guidelines for Deriving Numerical National Water Quality Criteria for the Protection of Aquatic Organisms and Their Uses (US EPA 1985a). The 1985 guidelines provided methodologies recommended for establishing toxic values of pollutants on a diverse set of aquatic taxa largely from laboratory experiments. The empirical relationship between water hardness and copper was considered determinant for copper toxicity in the EPA's Water Quality Criteria (US EPA 1985b). The use of the BLM more accurately reflects toxic values of copper on fish in freshwater bodies in part because it considers physical and chemical factors affecting toxicity. The implementation of the BLM by the US EPA was appealing because it is assumed to account more appropriately for periods of enhanced copper bioavailability. Several guidance documents on the implementation of the BLM in the USA are available (cited in US EPA 2007b).

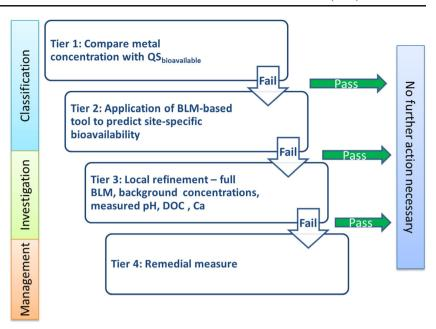
#### UK

Following the implementation of the WFD many European countries began to feature BLMs in their regulations for monitoring water quality and risk assessment. In the UK, the Environment Agency (2009) published a "step-change" scientific report proposing the introduction of BLMs into compliance assessment procedures. To overcome the major challenges in implementing BLMs in routine regulatory monitoring (e.g., model complexity, data requirement, site specificity), the Environment Agency developed simplified versions of the original complex BLMs that require fewer data inputs (i.e., only dissolved metal concentrations, pH, DOC, and Ca concentrations). These were implemented in the Metal Bioavailability Assessment Tool (M-BAT). The M-BAT is incorporated into a tiered-approach monitoring concept that comprises three stages: classification, investigation, and management (Fig. 1). The report concludes that accounting for bioavailability offers considerably larger ecological relevance than, e.g., the currently applied hardness-based corrections for copper. A revision of the calculation procedure and finalization of process and terminology was published by WFD-UKTAG (2012).

A site is classified by comparing the generic  $QS_{bioavailable}$  (derived by assuming complete bioavailability of the metal



Fig. 1 UK Environment Agency QS compliance assessment scheme under the Water Framework Directive (adapted from WFD-UKTAG 2012)



ion) with the dissolved metal concentration in the assessment at tier 1. However, this step does not take into account of the parameters modifying the bioavailability locally. "Failure" sites then proceed to tier 2 where M-BAT is implemented to derive the site-specific bioavailable metal concentration (QS<sub>local</sub>). Sites that fail the first two tiers will proceed to the investigation stage (tier 3). At tier 3, observed metal concentrations are compared with a bioavailable QS<sub>local</sub> derived from a "full" BLM. Here measured supporting parameters which modify the bioavailability and possibly background concentrations are taken into account. At tier 4, the failure of sites to achieve the QS has been demonstrated and remedial measures are required to manage the pollution.

Currently, the M-BAT is applied to measure potential risks of Cu, Ni, Zn, and Mn in the aquatic ecosystems. However, a number of challenges remain, including addressing operational boundary conditions of low pH and low Ca concentration, allowing for background metal levels, the necessary input of DOC data (currently not routinely gathered), and possible integration into issues of emission permits that are currently expressed as total concentrations.

## Israel

In Israel, the water resources, lakes and aquifers, are calcareous and are to be characterized as relatively hard water. These waters are not considered as potentially at risk when based on hardness EQS. Soft waters which are likely most sensitive to metal exposures are found in seasonal streams. However, water in the streams, often have high DOC levels and therefore metals, if present, may not be of risk. In most cases, the presence of metals in surface water derives from anthropogenic sources releasing metals into wastewater, soil, atmosphere, and to the groundwater through infiltration processes. The degree of metal toxicity and bioavailability is related to water chemistry composition, including DOC, pH, and hardness among other, but also to factors such as the redox state, chelation, complexation, digestion, prey, and grazing by zooplankton, protozoan, and algae grazing. BLM or BLM-based bioavailability tools are currently not applied in Israel.

# Available BLM software and user-friendly BLM-based bioavailability tools

The overview of available BLM software and BLM-based bioavailability tools is split in two parts, giving examples for BLMs as well as for simplified user-friendly BLM-based tools to predict metal bioavailability (including those applying a pragmatic but nevertheless most user-friendly approach of using algorithms/transfer functions).

## BLMs

## BLM EU-RAR

In the risk assessment of several metals in Europe, optimized and validated BLMs were applied which are documented in the EU RARs for copper, nickel, and zinc (see "Relevant metal bioavailability/BLM approaches in regulations," Europe). A detailed discussion is given by Vijver et al. 2008 (comparing full and limited normalization scenarios, case study Cu). The BLMs applied in the RARs have been made



operational by several stakeholders, resulting in different models. Short descriptions of the available tools are given below.

#### EPA tool Cu

In 2007, the US EPA recommended BLM-based aquatic life ambient freshwater quality criteria (US EPA 2007a). The criteria are expressed as dissolved copper concentrations since these approximate the toxic fraction better than the total metal concentrations. For compliance testing, a designated tool is available which requires chemical water body characteristics to calculate local copper criteria (biotic ligand model, version 2.2.3, Hydroqual 2007). The US EPA copper criteria calculations are a special mode ("Cu WQC calculation") in the Hydroqual BLM which also covers other metals. The BLM tool provides the computational basis for predicting the amount of dissolved metal that will be toxic to organisms. The input parameters required are temperature, pH, alkalinity, and concentrations of DOC, Ca, Mg, Na, K,  $SO_4^{2-}$ , and Cl<sup>-</sup>. The BLM tool allows also the input of sulfide concentrations, but these are currently not affecting the BLM calculation. How sulfide may affect metal levels is still under investigation and will possibly be covered in revisions of the BLM tool (HydroQual 2007). The required water parameters are of different importance, and the user has to decide how to proceed if certain data are not available. The user guide gives advice how important the input parameters are; generally, the Cu BLM is most sensitive to pH and DOC (HydroQual 2007). For DOC, also the fraction of humic acids has to be defined (a default value of 10 % humic acid is recommended for natural waters). For parameters known to be absent in the water, a nominal, negligible concentration should be applied (not zero). Because some of the parameters are known to vary seasonally, the US EPA suggests at least one sampling event per season (US EPA 2007c). Finally, the measured dissolved copper concentrations are used as input in the BLM tool. However, they are not applied in the calculations but used for comparisons with the calculated quality criteria for the given water sample. The BLM tool calculates the US EPA copper criteria recommendations for acute and chronic effects, and they are expressed as criteria maximum concentrations (CMC) and criteria continuous concentrations (CCC).

## Simplified, user friendly BLM-based tools

The currently available chronic BLM software tools for undertaking bioavailability calculations are data-demanding (about ten physico-chemical input parameters are required) and often insufficiently user-friendly and time-consuming. To address these barriers, user-friendly tools were developed. Currently, there are three readily available user-friendly tools

which are more or less implemented in regulatory protocols of European member states. These are the following:

- Bio-met (current version 2.3)—a "lookup table" based tool in both MS Excel spreadsheet and online formats developed by ARCHE (Belgium)/WCA-environment (UK) (www.bio-met.net);
- M-BAT—an algorithm-based tool in MS Excel developed by WCA-environment (UK);
- PNEC.Pro (current version 5)—an algorithm-based tool in MS Excel developed by Deltares (The Netherlands) (www.pnec-pro.com).

### Bio-met tool

The Bio-met tool is a collaborative initiative led by the European Copper Institute (ECI), International Zinc Association (IZA), and the Nickel Producers Environmental Research Association (NiPERA). The tools and resources on bio-met.net have been developed collaboratively by ARCHE and WCA environment. The Bio-met tool reports results obtained from the originally developed chronic BLMs but has the advantages of only requiring few input parameters and being able to process large numbers of samples quickly. The basic approach behind the Bio-met bioavailability tool is a large database of more than 20,000 different combinations of key input parameters, i.e., pH, DOC, and Ca concentrations, and corresponding HC5 (hazardous concentration for 5 % of the species assuming a lognormal SSD) calculations for Cu, Zn, and Ni, using the original chronic BLMs for each metal. Other less critical parameters such as, e.g., Mg, Na, and alkalinity have been reasonably accurately calculated from Ca or pH (Table 3).

For the purposes of simulations, small steps were taken for pH (0.125 pH units from pH=6 to pH=8.5) and DOC concentrations (0.15 log (DOC) units from DOC=0.1 mg/L to DOC=100 mg/L). The selected values for Ca were: 1, 14, 40, 80, and 200 mg/L, while for Na the following values were selected: 14, 20, 40, and 80 mg/L. The negligible to low impact parameters were set at following reasonable worst-case values: temperature=5 °C, K=25 mg/L,  $SO_4^{2-}$ =100 mg/L, and  $C\Gamma$ =160 mg/L. The database then serves as a lookup table. The physico-chemistry of new sites are compared to existing simulations in this lookup table, and the minimum HC5 of the two best matching lookup table entries is selected for  $QS_{local}$  derivation (after application of an additional assessment factor which varies between the metals).

Important to notice is that the BLMs were developed and validated for relevant ranges of each physicochemical parameter (Table 4). When the user inputs a value for pH or Ca outside its validated range, a prediction using



Table 3 Relationships implemented in the Bio-met tool (2011) to estimate the concentrations of Mg, Na, and alkalinity in surface water

Relationship	Reference
Mg (mg/L)=10^(0.6113*log10(Ca)-0.2754)	Peters et al. 2011
Na (mg/L)=10^(0.7068*log10(Ca)+0.1029)	Peters et al. 2011
Alkalinity (mg $CaCO_3/L$ )= $10^{(1.0439 * log 10(Ca) + 0.1881)}$ (for Zn, Ni)	Peters et al. 2011
Alkalinity (mg $CaCO_3/L$ )= $10^{(1.0665*pH-6.5978)}$ (for Cu)	Calculated from De Schamphelaere and Janssen 2004

the best-fitting combination of validated pH, DOC, and Ca values is returned.

It should also be noted that the functions to calculate Mg and Na from Ca concentrations (Table 3) may not be "generic" or transferable to other European regions; for The Netherlands, for example, a systematic underestimation (up to an order of magnitude of 10) of both Mg and Na-concentrations occurred when compared to long-term monitoring data of these cations.

To evaluate the performance of the Bio-met bioavailability tool against the original chronic BLMs for copper, nickel, and zinc, individual monitoring data points from different surface waters from UK (>900 sites) and The Netherlands (>500 samples) were used to estimate HC5 using the "full" BLM and speciation models and using the Bio-met bioavailability tool. For all metals considered (i.e., Cu, Ni, and Zn), the predictability of the full original BLMs by the user-friendly bioavailability tool is as or even more accurate (i.e., < factor of 2) and sufficiently conservative compared to the predictability of observed field toxicity by the full BLMs. Therefore, the user-friendly bioavailability tool is considered sufficiently accurate (David et al. 2011).

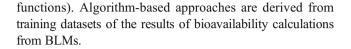
## M-BAT

The Metal Bioavailability Assessment Tool (M-BAT) is developed for the UK-Environment Agency (see also "Relevant metal bioavailability/BLM approaches in regulations"). It is not readily available on a website, nor has algorithms been published in scientific literature. The tool does not contain a database of predictions from BLMs but is based on a mathematical relationship that attempts to simulate BLM calculations but uses a restricted set of input parameters (transfer

**Table 4** Applicability boundaries of the different chronic BLMs (as implemented in the Bio-met tool, Bio-met 2011)

Metal	рН	Ca (mg/L)
Zn	6–8	5-160
Ni	6.5–8.7 <sup>a</sup>	$2.0 - 88^a$
Cu	6-8.5	3.1-93

 $<sup>^{\</sup>rm a}$  For the current version 2.3; in the previous version (Bio-met 2011), the pH range was 6.5–8.2 and the Ca concentration range 3.8–88 mg/L



## PNEC.pro

PNEC.pro is a user-friendly tool for professionals dealing with assessment of surface water quality developed by Deltares, NL (free download from www.pnec-pro.com). PNEC.pro processes local surface water monitoring data and automatically selects the most reliable calculation method for the available monitoring parameters. The algorithms (transfer functions) are published in scientific literature (Verschoor et al. 2012; Table 5). Minimum data requirement is DOC, and additional parameters such as pH, Ca, Mg, and Na can be used to improve the reliability of the predicted value of the PNEC (corresponds to QS<sub>local</sub>). The tool calculates local, water-type specific no observed effect concentrations (NOECs) of copper, nickel, and zinc, based on the original

**Table 5** Transfer functions for calculating local PNECs (as HC5 from SSDs; corresponds to  $QS_{local}$ ) with decreasing number of monitoring parameters selected by stepwise statistical procedure (Verschoor et al. 2012)

Number <sup>a</sup>	Transfer function (calculation of local PNECs)	Adj. r <sup>2</sup>
7	DOC+pH+Ca+Mg+Na+SO <sub>4</sub> +HCO <sub>3</sub>	0.970
3	-21.0+0.86*DOC+2.98*pH+0.43*Mg	0.966
2	0.25+0.81*DOC+0.58*Mg	0.926
1	5.06+0.90*DOC	0.743
6	DOC+pH+Ca+Mg+Cl+HCO <sub>3</sub>	0.895
3	62.6+2.74*DOC-6.38*pH-0.23*Ca	0.882
2	18.8+2.80*DOC-0.30*Ca	0.867
1	1.05+2.75*DOC	0.721
5	DOC+pH+Na+SO <sub>4</sub> +HCO <sub>3</sub>	0.963
3	-53.6+1.51*DOC-7.79*pH+0.06*Na	0.954
2	-62.7+1.55*DOC+9.28*pH	0.937
1	7.30+1.48*DOC	0.750
	3 2 1 6 3 2 1 5 3	7 DOC+pH+Ca+Mg+Na+SO <sub>4</sub> +HCO <sub>3</sub> 3 -21.0+0.86*DOC+2.98*pH+0.43*Mg 2 0.25+0.81*DOC+0.58*Mg 1 5.06+0.90*DOC 6 DOC+pH+Ca+Mg+Cl+HCO <sub>3</sub> 3 62.6+2.74*DOC-6.38*pH-0.23*Ca 2 18.8+2.80*DOC-0.30*Ca 1 1.05+2.75*DOC 5 DOC+pH+Na+SO <sub>4</sub> +HCO <sub>3</sub> 3 -53.6+1.51*DOC-7.79*pH+0.06*Na 2 -62.7+1.55*DOC+9.28*pH

Concentrations of Ca, Mg, Na, and DOC in mg/L



Adj. r<sup>2</sup> adjusted coefficient of determination (measure for the explained variance)

<sup>&</sup>lt;sup>a</sup> Number of monitoring parameters

full BLMs. For nickel and zinc, free ion concentrations (operationally measured as dissolved concentrations after 0.45  $\mu m$  membrane filtration) are processed in the BLMs. For copper, however, the species CuOH and CuCO $_3$  are also considered in the Cu-BL binding (SSD calculated by applying the measured dissolved concentrations). BLMs, including chemical speciation calculations, are fully automated and validated. Local PNEC, RCR (risk characterization ratio = PEC/PNEC), and the probability that local concentrations exceed the local PNEC are provided. For the submitted datasets frequency distributions of monitoring parameters and PNECs for the three metals are shown, and a statistical summary of the sample set is produced.

The introduction and use of BLM among environmental regulators can be hampered by the complexity of the BLM procedure and the large number of required input parameters. However, Verschoor et al. (2012) concluded that a high level of accuracy of predicted HC5 can be maintained by applying simplified tools while the number of BLM parameters is reduced.

Table 5 shows that only few input parameters were required: DOC and/or pH and Ca. Adding more water chemistry parameters gave more accurate predictions but did not improve HC5 prediction significantly.

#### Case studies

Application of Bio-met tool to German waters

In a recent study, the Bio-met tool (Bio-met 2011) was applied for the assessment of German surface water monitoring data (Hommen and Rüdel 2012). Based on example monitoring datasets from federal states in Germany, the relevance of the validity range of the Bio-met tool for pH and Ca concentrations was analyzed. For simplicity, only the ranges where the BLM for all three metals are valid were considered. From the more than 10,000 analytical datasets available for one federal state (Northrhine-Westphalia), 1.5 % had pH values below 6.5 and 21.7 % pH values above 8. For Ca concentrations, 2.9 % of the samples were below 5 mg/L while 15.9 % were above 88 mg/L. In a second federal state, Baden-Wuerttemberg, the percentage of sites with values below the lower ranges was similar but more than 40 % showed pH values or Ca concentrations above the validity range (however, only one river was covered). For Sachsen-Anhalt, a third federal state, the dataset was considerably smaller but the water bodies sampled often (41 %) had pH values above the validity range and all were above the validity range for the Ca concentrations. However, the Sachsen-Anhalt rivers were chosen for this evaluation because of their high salt concentrations and thus are not representative. Because of the high frequency of sites with high pH values (>pH 8) an optimization of the Bio-met tool for this condition was recommended. This was considered in a recent revision of the tool (Bio-met version 2.3; www.bio-met.net). The pH dependence of the QSs seems to be very variable between the metals and it cannot be assumed that higher pH values correspond to reduced bioavailability. For higher Ca concentrations, the situation seems not critical because it can be assumed that the bioavailability will not increase at higher water hardness.

Application of a bioavailability-based tool to UK waters

The UK Environment Agency considers the implementation of bioavailability-based tools for surface water quality assessments (see "Relevant metal bioavailability/BLM approaches in regulations"). In this context, a user-friendly version of the original copper BLM (CuBLM) provided by the International Copper Association was developed as a rapid screening tool. The Cu-BAT (WFD-UKTAG 2012), the version for copper of the M-BAT (see above), was tested by comparing the estimated QS<sub>local</sub> of the CuBLM for 916 surface waters from across the United Kingdom. According to this report, results of the tool tend to overestimate Cu toxicity under almost all circumstances. However, in waters with low Ca concentrations copper toxicity was underestimated by the Cu-BAT (WFD-UKTAG 2012). The consideration of local copper background concentrations changed the evaluation only at a small number of sites (<3 %). A further evaluation was performed for those sites of the dataset which failed the currently applied hardnessbanded Cu QS in the UK (for example, 0–50 mg/L CaCO<sub>3</sub>, 1  $\mu$ g/L Cu; >50–100 mg/L CaCO<sub>3</sub>, 6  $\mu$ g/L Cu). In a tiered assessment approach, the sites assessed were matched to annual average monitoring data for pH (based on measured values) and Ca and DOC concentrations. As a relatively conservative estimate, the annual median value was used in case of DOC. For Ca, 50th percentile data were applied. If measured data were not available for either DOC or Ca, default concentrations were retrieved from an appropriate database for water bodies or even hydrometric areas. These input data were used to predict the bioavailability of Cu applying the bioavailability-based tool. From the about 500 sites 88 (17%) also failed the assessment using the Cu-BAT. For most of these sites (86 %) also the original CuBLM resulted in an exceedance of the  $QS_{local}$ . The estimated  $QS_{local}$  values from the UK Cu-BAT were compared with the hardness-based standards for the sites. From the comparison, it was concluded that when bioavailability is taken into account, the resulting QS<sub>local</sub> can be much more variable than assumed by the hardness-banded system. Sites which fall into the lowest of the hardness bands (≤50 mg/L CaCO<sub>3</sub>) had the largest variation in QS<sub>local</sub> values. The evaluation revealed that the existing hardness-banded standards had a poor predictive capacity to distinguish between sites of good status and sites with potential environmental risks associated with Cu. David et al. (2011) report that the locations of exceedances changed when using the bioavailability-based tools as compared to the



existing QS assessment. In the UK, many soft waters in Wales are considered as the most sensitive waters for metal exposures when based on hardness QS. However, since these waters often have relatively high DOC levels, the metals present limited risk when bioavailability is considered. On the other hand, calcareous streams of southern England, where water is relatively hard, are not considered as potentially at risk when using the hardness-based QS. Bioavailability consideration reveals that these waters which have very low DOC and high pH are very sensitive to metal additions.

### Application of PNEC.pro for The Netherlands

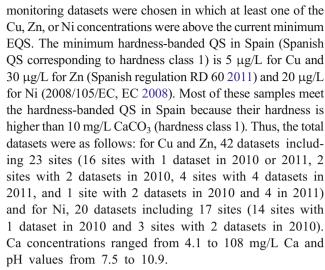
The software PNEC.pro was developed after a four-year study on full-BLM modeling for water quality assessment in The Netherlands. A vast amount of water quality data (>209, 000) were used covering more than 2800 sites, representing most of the water types that are covered by the EU WFD (EC 2000). A toxicity database was composed, containing chronic toxicity test results of 27 aquatic species for Cu, 19 species for Zn, and 22 species for Ni, tested for various toxic endpoints. Ecotoxicity data from the respective RARs (Copper EU RAR 2008, Nickel EU RAR 2008, Zinc EU RAR 2010) were adopted.

Water quality data were collected from monitoring programs covering a four-year period, thereby enabling both the geographic and the temporal (time dependent) variation analysis (Verschoor et al. 2011). Water compositions varied for pH, 5.7–8.7; DOC, 1.5–33 mg/L; Ca, 10.7–175 mg/L; Mg, 1.9–42.7 mg/L; and Na, 7.1–153 mg/L. Limitations of other methods were analyzed and described (Vink and Verschoor 2010), and statistical methods were used to derive numerical functions based on major monitoring parameters (Verschoor et al. 2012). These functions were compared with full-BLM results and showed agreement of 88–97 % depending on the metal of choice.

Maximum risks (based on HC5) of metals to ecosystems were predicted for February and minimum risks for September, while annual averages were best represented by the month of May. Compliance check with generic EQS showed a reduction of sites at risk for Cu and Zn using BLMs, whereas Ni showed a slight increase, identifying different sites as vulnerable. In the case of missing input data, PNEC.pro uses adapted sets of functions in order to calculate the local QS. The reliability of the calculation is shown in order to enable the user to evaluate the results.

Application of BLM-based bioavailability tools to Cantabrian Basin surface waters in Spain

Both the Bio-met tool and PNEC.pro were tested in the Cantabrian Basin (north of Spain), a geographically diverse landscape with a variety of water types. For the study



The risk analysis applying both the Bio-met tool and PNEC.pro gave the following results:

- For copper, 4 sites had Ca concentrations above the upper validated range in the Bio-met calculations. Only one of them was out of domain in the PNEC.pro calculations; 5 sites had a pH above the upper validated range in the Biomet calculations. PNEC.pro gave 2 of these sites out of domain. No samples (no sites) showed a Cu concentration above the hardness-banded QS in Spain. However, one site (sampling in July with pH=9.2, above the upper validated range in the Bio-met calculations) was at risk using the Bio-met tool. Another (different) site was at risk when using the PNEC.pro tool.
- For nickel, 4 and 5 sites had Ca concentrations and pH values, respectively, above the upper validated range, in the Bio-met tool. None of the samples were out of domain in PNEC.pro. Four sites with Ni concentration above the EU EQS (both individual measurements and annual average) were also at risk using both the Biomet and PNEC.pro tools. All of them had Ca concentration above the upper validated range in the Bio-met calculations.
- For zinc, 1 and 17 sites showed Ca concentration and pH values, respectively, above the upper validated range, in the Bio-met tool. None of the sites were out of domain when the PNEC.pro tool was used. Two sites showed Zn concentrations that exceeded the hardness-banded QS in Spain. These sites, and 10 others, were at risk according to both the Bio-met tool and PNEC.pro. PNEC.pro, but not the Bio-met tool, predicted 1 additional site to be at risk.
- In all cases (Cu, Ni, and Zn), there were some sites (1, 2, 1, respectively) with annual averages for pH or Ca within the validated range in the Bio-met calculations but that had individual measures of these parameters during the year, out of the mentioned range (all of them were pH values



above the upper validated range except for Zn calculations where 1 Ca concentration was below the validation range at 1 site in December).

In conclusion, for the Cantabrian Basin in Spain, 25, 41, and 71 % of the sites were out of the validated range of the Bio-met tool for pH, in Cu, Ni, and Zn bioavailability calculations, respectively. This improved when annual average values were used particularly for Cu and Ni (22 and 29 %). There are very few sites (3 of 23 for Cu and none for Zn and Ni) out of domain with PNEC.pro. In general, there is a good agreement of predicted effects using the Spanish hardness-banded QS, and the two BLM-based bioavailability tools for the majority of studied sites. For Cu, slight differences for single sites occurred between the two tools. For Ni, non-compliance results (sites at risk) were exactly the same using the Bio-met tool and PNEC.pro and the hardness-banded QS in Spain. The number of non-compliance sites for Zn was slightly higher using the PNEC.pro tool than the Bio-met tool.

#### Discussion

A variety of methods have been proposed to account for variations in the bioavailability of metals/metalloids and their compounds in risk assessment. Most of these approaches are based on the assumption of solution-mediated exposure and water-type-specific impacts on metal bioavailability. The development of BLMs can be regarded as a milestone in the ecological risk assessment of metals as they integrate recent available interdisciplinary knowledge on metal bioavailability into a computerized framework.

BLM research confirmed that water quality parameters such as DOC, pH, alkalinity, water hardness, and sulfide ions significantly affect metal toxicity. However, in most cases, some parameters are dominating (e.g., for Cd water hardness or for Cu water hardness, DOC, and pH). In recent years, BLMs for both acute and chronic exposures have been improved and applied to study metal toxicity of organisms from different trophic levels (Table S1, Electronic supplementary material). The review of full BLMs and subsequently developed simplified tools that are made available for use by informed and non-informed users clearly highlights that most efforts were put in developing BLMs for metals of primary (eco)toxicological concern, i.e., Cu, Ni, and Zn. Metalloids are not covered due to physico-chemically different interactions with biotic ligands compared to metals (since metalloids toxicity is caused by oxoanions, not by free ions). However, several publications have reported the use of BLM for arsenic toxicity without further discussing its suitability (see Table S1, Electronic supplementary material). Toxicity prediction is commonly restricted to the contribution of the free metal cation (only for Cu two other aqueous species are considered). An application of BLMs seems also possible for nanoparticles (NP) if metal ions are set free (e.g., from AgNP).

In research, BLMs are, e.g., applied to predict metal bioavailability for biological species for which experimental data are scarce. The basic underlying assumption is similarity of mechanisms of competition and similarity of metal binding to biotic ligands. Especially in case of sensitive organisms and/or sensitive endpoints, it is essential that sound justification is provided for extrapolation of BLM outputs across biological species. Proper mechanistic underpinning of the BLMs as well as appropriate consideration of the relevant ecological traits are essential considerations in this respect.

In many studies, BLMs were already successfully applied as evaluative tools. However, there is still potential for further refinements. Future challenges to BLM development and application, as brought forward by, e.g., Slaveykova and Wilkinson (2005) are the critical assessment of the equilibrium assumption of the BLM, the relevance of the uptake of metals by feed, and the improved characterization of the relationship between bioaccumulation and toxicity. A recent editorial by Erickson (2013) discussed a better coverage of toxicodynamic processes that are potentially important to toxicity predictions, the improved modeling of metal complexation to natural organic matter and an optimized derivation of binding constants of the covered metals to the biotic ligands as aspects for further BLM developments.

Based on the scientific development of the BLMs, they now have the potential to be implemented also in other areas. Several applications focus on using BLM predictions for regulatory purposes. The chief benefit for using bioavailability for the assessment as compared to the current approach (i.e., total metal concentrations) is that the BLMs offer a more realistic assessment of the potential effects of metals on the pelagic community.

For regulatory purposes, a conservative approach is used in which appropriate assessment factors (AF) are applied to derive hazardous concentrations that constitute the integrated BLM output. AF are applied in the derivation of generic QS to account for the inherent uncertainties associated with the mere fact that it is not feasible to test all combinations of ecologically relevant endpoints and surface waters in which aquatic organisms reside. Issues to consider in the assessment of the proper AF of modeled HC values include, for example, model uncertainty (including the issue of use of the model restricted to its boundaries), soundness of across-species extrapolation, and extent of model validation. For the use in a regulatory context, a transparent documentation of the BLMbased bioavailability tools is required. This includes a description of the derivation of the generic EQS and on the use of AF. The applied AF should be justified properly.

Currently, only a few countries adopted the BLM-based water quality assessments. The UK and the USA have legally



implemented tools at least for single metals (e.g., M-BAT in the UK), while in The Netherlands a tool is endorsed by the administration (i.e., PNEC.pro by the Dutch Ministry of Infrastructure and the Environment). Up to now, only a few metals are covered by these regulatory approaches. In the EU as a whole, BLM tools will probably be implemented with the enactment of the new EQS directive which states bioavailable EQS for lead and nickel (EU 2013). For other countries (e.g., Egypt, South Africa, Israel, or Canada) no official use of BLMs or BLM-based bioavailability tools could be identified, although research papers on BLMs from several other countries/geographical reasons are available (see "Relevant metal bioavailability/BLM approaches in regulations").

Experiences from countries which already apply BLM-based bioavailability tools reveal that special care needs to be taken in case of waters of which the physico-chemical conditions are near to or even outside of the boundaries of the tools. Especially pH and hardness are the most relevant parameters to be considered here, and alkaline as well as soft waters are of particular concern in this respect. An analysis of the influence of the measurement uncertainty on the results of the Bio-met tool (Bio-met 2011) revealed that especially pH value variations and DOC concentration variations (at low DOC levels) result in significant changes of QS<sub>local</sub> (Hommen and Rüdel 2012). Thus, variability and measurement uncertainty of pH and DOC values can result in large uncertainty of the derived local quality standard.

For the practical implementation, the BLM-based bioavailability tools should allow the assessment of all relevant metals under the respective regulation (e.g., also those which are regulated by hardness banding like Cd in the EU WFD). In the case of the EU WFD, where different QS are covered, the tools should also consider the QS for all protection goals (in cases when the calculated  $QS_{local}$  exceeds these QS).

In general, a stepwise approach should be considered for site assessments under consideration of metal bioavailability and the approach suggested in the UK may serve as an example (Fig. 1, WFD-UKTAG 2012).

Further comparison of the performance of different tools should be initiated by competent authorities (e.g., as described above in the case study for the Cantabrian Basin). Intercalibration studies with different BLM-based bioavailability tools could demonstrate the performance of different tools for the same datasets. Considering this, it should also be very clear that physico-chemical properties of water systems (and their underlying relations) may be region- and/or country-specific (see also Table 6 which reveals large differences in water characteristics, e.g., pH or DOC levels, for different European countries). Examples on how to deal with these situations were given in "Available BLM software and user-friendly BLM-based bioavailability tools," such as the prediction of Mg and Na concentrations from Ca concentrations, and empirically derived transfer functions based on national situations. Hence, standardization may not necessarily be the best option for legal implementation per country. However, if outcomes of the assessments with different tools for the same scenarios are comparable, this probably would foster the further implementation of the tools. In the future, it may be also considered to harmonize the different bioavailabilitybased tools.

For a broad implementation of BLM-based bioavailability tools into regulatory assessments, some more guidance from competent authorities (e.g., the European Commission) would be helpful. This would ensure that the implementation in different states follows the same principles. Aspects of guidance such as recommendations on how to proceed if water criteria are outside the validity range of the BLM tools; or how to deal with sites with high natural background levels of the assessed metals would be beneficial and could be accompanied by webinars, workshops, and (online) tutorials.

Table 6 Ranges of water chemistry data in European countries that are major BLM input parameters; concentrations in mg/L (modified after Verschoor et al. 2012)

Country	pН	DOC	Ca	Mg	Na
Austria	6.9–8.5	0.5–9.3	4.7–223	0.95–45.1	Unknown
Belgium	5.8-8.5	1.1-19.7	8.6-165	2.0-26.8	12-199
Denmark	6.1-7.8	6.7–17.1	8.7-74.3	2.1-4.0	9.0-16.8
Finland	6.1-7.7	4.3-19.6	2.7-14.2	0.8-4.2	0.9-7.4
France	7.6-8.5	0.6-5.34	10.1-542	3.6-15.4	4.3-118
Germany	7.0-8.5	1.6-7.5	39–112	7.6–19.8	14–111
Ireland	5.6-8.0	6.1-16.9	2.8-157	0.9-10.8	3.7-134
Netherlands	5.7-8.7	1.5–33	10.7–175	1.94-42.7	7.15–153
Portugal	5.7-8.4	1.6-16.2	1.8-116	1.0-104	4.0-283
Spain	7.6-8.7	2.7-11.5	45–234	4.9-49.5	10.5-36.7
Sweden	5.5-8.4	0.45-20.2	0.3-89.7	0.1-12.8	0.3-59.9
UK	5.9-8.5	0.5–18	0.5–182	0.1-63	0.1-546



#### References

- Arora S, Rajwade JM, Paknikar KM (2012) Nanotoxicology and in vitro studies: the need of the hour. Toxicol Appl Pharmacol 258:151–165
- Bergman HL, Dorward-King EJ (1997) Pellston Workshop on Reassessment of Metals Criteria for Aquatic Life Protection, reassessment of metals criteria for aquatic life protection: priorities for research and implementation: Proceedings of the Pellston Workshop on Reassessment of Metals Criteria for Aquatic Life Protection, 10– 14 February 1996, Pensacola, Florida. Pensacola, SETAC Press
- Bianchini A, Playle RC, Wood CM, Walsh PJ (2005) Mechanism of acute silver toxicity in marine invertebrates. Aquat Toxicol 72:67–82
- Bio-met (2011) Bio-met Bioavailability Tool (version 1.4, 24.11.2011). Available at http://www.bio-met.net/ (after registration)
- Blanchard J, Grosell M (2005) Effects of salinity on copper accumulation in the common killifish (Fundulus heteroclitus). Environ Toxicol Chem 24:1403–1413
- Campbell PGC (1995) Interactions between trace metals and aquatic organisms: a critique of the free-ion activity model. In: Tessier A, Turner DR (eds) Metal speciation and bioavailability in aquatic systems. John Wiley and Sons, New York, pp 45–102
- Campbell PGC, Fortin C (2013) Biotic ligand model. In: Férard J-F, Blaise C (eds) Encyclopedia of Aquatic Ecotoxicology, Springer. ISBN 978-94-007-5040-1, 1195p
- Campbell PGC, Lewis AG, Chapman PM, Crowder AA, Fletcher WK, Imber B, Luoma SN, Stokes PM, Winfrey M (1988) Biologically available metals in sediments. NRCC publication no. 27694. National Research Council Canada (NRCC), Ottawa, Canada
- Casares MV, de Cabo LI, Seoane RS, Natale OE, Castro Ríos M, Weigandt C, de Iorio AF (2012) Measured copper toxicity to Cnesterodon decemmaculatus (Pisces: Poeciliidae) and predicted by biotic ligand model in Pilcomayo river water: a step for a crossfish-species extrapolation. J Toxicol 2012:849315
- Chappaz A, Curtis PJ (2013) Integrating empirically dissolved organic matter quality for WHAM VI using the DOM optical properties: a case study of Cu-Al-DOM interactions. Environ Sci Technol 47: 2001–2007
- Choi O, Clevenger TE, Deng B, Surampalli RY, Ross L Jr, Hu Z (2009) Role of sulfide and ligand strength in controlling nanosilver toxicity. Water Res 43:1879–1886
- Copper RAR (2008) Voluntary risk assessment reports—copper and copper compounds. European Copper Institute, Brussels, Belgium. http://echa.europa.eu/web/guest/copper-voluntary-risk-assessment-reports
- Crémazy A, Campbell PG, Fortin C (2013) The biotic ligand model can successfully predict the uptake of a trivalent ion by a unicellular alga below pH 6.50 but not above: possible role of hydroxo-species. Environ Sci Technol 47:2408–2415
- David M, Perceval O, Batty J, Rodriguez Romero J, Niebeek G, Delbeke K, Van Assche F, Merrington G, Schlekat G (2011) Workshop on metal bioavailability under the water framework directive: policy, science and implementation of regulatory tools. Workshop Report, June 2011
- de Polo A, Scrimshaw MD (2012) Challenges for the development of a biotic ligand model predicting copper toxicity in estuaries and seas. Environ Toxicol Chem 31:230–238
- De Schamphelaere KA, Janssen CR (2004) Development and field validation of a biotic ligand model predicting chronic copper toxicity to Daphnia magna. Environ Toxicol Chem 23:1365–1375
- De Schamphelaere KA, Stauber JL, Wilde KL, Markich SJ, Brown PL, Franklin NM, Creighton NM, Janssen CR (2005) Toward a biotic ligand model for freshwater green algae: surface-bound and internal copper are better predictors of toxicity than free Cu2+-ion activity when pH is varied. Environ Sci Technol 39:2067–2072

- Di Toro DM, Allen HE, Bergman HL, Meyer JS, Paquin PR, Santore RC (2001) Biotic ligand model of the acute toxicity of metals. 1. Technical basis. Environ Toxicol Chem 20:2383–2396
- EC (2000) Directive 2000/60/EC of the European Parliament and of the Council of 23 October 2000 establishing a framework for community action in the field of water policy. Off J Eur Union L327, 22 December 2000: 72 pp. http://eur-lex.europa.eu/resource.html?uri=cellar:5c835afb-2ec6-4577-bdf8-756d3d694eeb.0004.02/DOC\_1&format=PDF
- EC (2006) Regulation (EC) No 1907/2006 of the European Parliament and of the Council of 18 December 2006 concerning the registration, evaluation, authorisation and restriction of chemicals (REACH), establishing a European Chemicals Agency. Off J Eur Union L396, 30.12.2006, 849 pp. http://eur-lex.europa.eu/LexUriServ/LexUriServ.do?uri=CONSLEG:2006R1907:LATEST:EN:PDF
- EC (2008) Directive 2008/105/EC of the European Parliament and of the Council of 16 December 2008 on environmental quality standards in the field of water policy, amending and subsequently repealing Council Directives 82/176/EEC, 83/513/EEC, 84/156/EEC, 84/491/EEC, 86/280/EEC and amending Directive 2000/60/EC of the European Parliament and of the Council. Official Journal of the European Union, L 348/84, 24.12.2008. http://eur-lex.europa.eu/LexUriServ/LexUriServ.do?uri=OJ:L:2008:348:0084:0097:EN:PDF
- EC (2011) Technical guidance for deriving environmental quality standards. Common implementation strategy for the Water Framework Directive (2000/60/EC). Guidance document no. 27. Prepared by EU, Member States and stakeholders. Technical Report - 2011–055. https:// circabc.europa.eu/sd/d/0cc3581b-5f65-4b6f-91c6-433a1e947838/ TGD-EQS%20CIS-WFD%2027%20EC%202011.pdf
- ECHA (2008) Guidance on information requirements and chemical safety assessment Appendix R.7.13-2: environmental risk assessment for metals and metal compounds. European Chemicals Agency (ECHA). Helsinki, Finland. http://www.echa.europa.eu/documents/ 10162/13632/information\_requirements\_r7\_13\_2\_en.pdf
- Environment Agency (2009). Using biotic ligand models to help implement environmental quality standards for metals under the Water Framework Directive. Science Report SC080021/SR7b. Environment Agency, Bristol, UK. http://www.wfduk.org/sites/default/files/Media/Environmental standards/biotic ligand models implement EQS.pdf
- Erickson RJ (2013) The biotic ligand model approach for addressing effects of exposure water chemistry on aquatic toxicity of metals: genesis and challenges. Environ Toxicol Chem 32:1212–1214
- Erickson RJ, Benoit DA, Mattson VR, Leonard EN, Nelson HP Jr (1996)
  The effects of water chemistry on the toxicity of copper to fathead minnows. Environ Toxicol Chem 15:181–193
- EU (2013) Directive 2013/39/EU of the European Parliament and of the Council of 12 August 2013 amending Directives 2000/60/EC and 2008/105/EC as regards priority substances in the field of water policy. OJ L226, 24.8.2013, 17 pp. http://eur-lex.europa.eu/LexUriServ/LexUriServ.do?uri=OJ:L:2013:226:0001:0017:EN:PDF
- Fabrega J, Luoma SN, Tyler CR, Galloway TS, Lead JR (2011) Silver nanoparticles: behaviour and effects in the aquatic environment. Environ Int 37:517–531
- Hatano A, Shoji R (2010) A new model for predicting time course toxicity of heavy metals based on biotic ligand model (BLM). Comp Biochem Physiol C Toxicol Pharmacol 151:25–32
- Hayashi TI (2013) Applying biotic ligand models and Bayesian techniques: ecological risk assessment of copper and nickel in Tokyo rivers. Integr Environ Assess Manag 9:63–69
- Hommen U, Rüdel H (2012) Sensitivity analysis of existing concepts for application of biotic ligand models (BLM) for the derivation and application of environmental quality standards for metals and evaluation of the approaches with appropriate monitoring data sets from German waters. FKZ 363 01 352. Final report for Umweltbundesamt, Dessau-Rosslau, Germany, by Fraunhofer



- Institute for Molecular Biology and Applied Ecology (IME), Schmallenberg, Germany
- HydroQual (2007) The biotic ligand model windows interface, version 2.2.1: user's guide and reference manual. HydroQual, Inc., Mahwah, NJ, February 2007. www.hydroqual.com/wr blm.html
- Jahn TP, Bienert GP (2010) MIPs and their role in the exchange of metalloids. Springer, New York
- Janssen CR, De Schamphelaere K, Heijerick D, Muyssen B, Lock K, Bossuyt B, Vangheluwe M, Van Sprang P (2000) Uncertainties in the environmental risk assessment of metals. Human Ecol Risk Assess 6:1003–1018
- Kalis EJJ, Weng L, Temminghoff EJM, Van Riemsdijk WH (2006) Measuring free metal ion concentrations in situ in natural waters using the Donnan Membrane Technique. Environ Sci Technol 40: 955–961
- Kennedy AJ, Chappell MA, Bednar AJ, Ryan AC, Laird JG, Stanley JK, Steevens JA (2012) Impact of organic carbon on the stability and toxicity of fresh and stored silver nanoparticles. Environ Sci Technol 46:10772–10780
- Khan FR, Keller WB, Yan ND, Welsh PG, Wood CM, McGeer JC (2012) Application of biotic ligand and toxic unit modeling approaches to predict improvements in zooplankton species richness in smelterdamaged lakes near Sudbury, Ontario. Environ Sci Technol 46: 1641–1649
- Kinraide TB (2003) The controlling influence of cell-surface electrical potential on the uptake and toxicity of selenate (SeO4<sup>2-</sup>). Physiol Plant 117:64–71
- Kinraide TB (2006) Plasma membrane surface potential (psiPM) as a determinant of ion bioavailability: a critical analysis of new and published toxicological studies and a simplified method for the computation of plant psiPM. Environ Toxicol Chem 25:3188–3198
- Leaes Pinho GL, Bianchini A (2010) Acute copper toxicity in the euryhaline copepod Acartia tonsa: implications for the development of an estuarine and marine biotic ligand model. Environ Toxicol Chem 29:1834–1840
- Levy JL, Stauber JL, Adams MS, Maher WA, Kirby JK, Jolley DF (2005) Toxicity, biotransformation, and mode of action of arsenic in two freshwater microalgae (Chlorella sp. and Monoraphidium arcuatum). Environ Toxicol Chem 24:2630–2639
- Liu G, Fernandez A, Cai Y (2011) Complexation of arsenite with humic acid in the presence of ferric iron. Environ Sci Technol 45:3210– 3216
- Lombi E, Holm PE (2010) Metalloids, soil chemistry and the environment. In: Jahn TP, Bienert GP (eds) MIPs and their role in the exchange of metalloids. Springer, New York
- Luoma SN, Rainbow PS (2005) Why is metal bioaccumulation so variable? Biodynamics as a unifying concept. Environ Sci Technol 39: 1921–1931
- Morel FMM (1983) Principles of aquatic chemistry. Wiley, New York Mytych J, Wnuk M (2013) Nanoparticle technology as a double-edged sword: cytotoxic, genotoxic and epigenetic effects on living cells. J Biomater Nanobiotechnol 4:53–63
- Natale OE, Leis MV (2008) Biotic ligand model estimation of copper bioavailability and toxicity in the yacyreta reservoir on the Parana river. Lakes Reservoirs Res Manage 13:231–244
- Newman MC, Jagoe CH (1994) Ligands and the bioavailability of metals in aquatic environments. In: Hamelink JL, Landrum PF, Bergman HL, Benson WH (eds) Bioavailability: physical, chemical, and biological interactions. Lewis Publications, Boca Raton, pp 39–62
- Nickel EU RAR (2008) European Union Risk Assessment Report—nickel and nickel compounds. Office for Official Publications of the European Communities, Luxembourg. http://echa.europa.eu/documents/10162/cefda8bc-2952-4c11-885f-342aacf769b3
- Nielsen FH (1991) Nutritional requirements for boron, silicon, vanadium, nickel, and arsenic: current knowledge and speculation. FASEB 5: 2661–2667

- Niyogi S, Wood CM (2004) Biotic ligand model, a flexible tool for developing site-specific water quality guidelines for metals. Environ Sci Technol 38:6177–6192
- Paganini CL, Bianchini A (2009) Copper accumulation and toxicity in isolated cells from gills and hepatopancreas of the blue crab (Callinectes sapidus). Environ Toxicol Chem 28:1200–1205
- Pagenkopf GK (1983) Gill surface interaction model for trace-metal toxicity to fishes: role of complexation, pH and water hardness. Environ Sci Technol 17:342–347
- Paquin PR, Gorsuch JW, Apte S, Batley GE, Bowles KC, Campbell PG,
  Delos CG, Di Toro DM, Dwyer RL, Galvez F, Gensemer RW, Goss GG, Hostrand C, Janssen CR, McGeer JC, Naddy RB, Playle RC,
  Santore RC, Schneider U, Stubblefield WA, Wood CM, Wu KB (2002) The biotic ligand model: a historical overview. Comp Biochem Physiol C Toxicol Pharmacol 133:3–35
- Peijnenburg W, Sneller E, Sijm D, Lijzen J, Traas T, Verbruggen E (2002) Implementation of bioavailability in standard setting and risk assessment? J Soils Sediments 2:169–173
- Peters A, Merrington G, de Schamphelaere K, Delbeke K (2011) Regulatory consideration of bioavailability for metals: simplification of input parameters for the chronic copper biotic ligand model. Integr Environ Assess Manag 7:437–444
- Plette ACC, Nederlof MM, Temminghoff EJM, Van Riemsdijk WH (1999) Bioavailability of heavy metals in terrestrial and aquatic systems: a quantitative approach. Environ Toxicol Chem 18:1882–1890
- PNEC.pro (2013) PNEC.pro Bioavailability Tool (version 5, June 2013).

  Available at http://www.pnec-pro.com
- Rainbow PS (2007) Trace metal bioaccumulation: models, metabolic availability and toxicity. Environ Int 33:576–582
- RD 60 (2011) Royal Decree 60/2011, of 21 January, on the norms of environmental quality in the field of the politics of waters. Ministry of Environment and Half Rural and Marino, Madrid, Spain. BOE 19 of 22/01/2011
- Reidy B, Haase A, Lunch A, Dawson KA, Lynch I (2013) Mechanisms of silver nanoparticle release, transformation and toxicity: a critical review of current knowledge and recommendations for future studies and applications. Materials 6:2295–2350
- SCHER (2010) Opinion on the Chemicals and the Water Framework Directive: Technical guidance for deriving environmental quality standards; Scientific Committee on Health and Environmental Risks (SCHER). October 2010. http://ec.europa.eu/health/scientific committees/environmental risks/docs/scher o 127.pdf
- Schlekat CE, Van Genderen E, De Schamphelaere KA, Antunes PM, Rogevich EC, Stubblefield WA (2010) Cross-species extrapolation of chronic nickel biotic ligand models. Sci Total Environ 408: 6148–6157
- Sigg I (2014) Metals as water quality parameters—role of speciation and bioavailability. Reference Module in Earth Systems and Environmental Sciences, Comprehensive Water Quality and Purification, Volume 4: Water Quality and Sustainability, pp. 315–328 www.sciencedirect. com/science/article/pii/B9780123821829000906
- Slaveykova VI, Wilkinson KJ (2005) Predicting the bioavailability of metals and metal complexes: critical review of the biotic ligand model. Environ Chem 2:9–24
- Sposito G (2008) The chemistry of soils, 2nd edn. Oxford University Press, Oxford
- Sun H (2011) Biological chemistry of arsenic, antimony and bismuth. Wiley, West Sussex
- Tessier A, Turner DR (eds) (1995) Metal speciation and bioavailability in aquatic systems. Wiley, New York
- Tipping E (1994) WHAMC-A chemical equilibrium model and computer code for waters, sediments, and soils incorporating a discrete site/electrostatic model of ion-binding by humic substances. Comp Geosci 20, 973–1023



- US EPA (1985a) Guidelines for deriving numerical national water quality criteria for the protection of aquatic organisms and their uses. National Technical Information Service PB85-227049
- US EPA (1985b) Ambient Water Quality Criteria for Copper—1984. National Technical Information Service PB85-227023
- US EPA (2000) An Science Advisory Board Report: review of an integrated approach to metals assessment in surface waters and sediments. United States Environmental Protection Agency (US EPA), Office of Research and Development
- US EPA (2003) Notice of availability of draft aquatic life criteria document for copper and request for scientific views. United States Environmental Protection Agency (US EPA). 68 FR 75552
- US EPA (2007a) Aquatic life ambient freshwater quality criteria—copper. EPA-822-R-07-001. United States Environmental Protection Agency (US EPA), Office of Science and Technology. Washington, D.C., USA, February 2007 http://water.epa.gov/scitech/swguidance/standards/criteria/aqlife/pollutants/copper/upload/2009\_04\_27\_criteria\_copper\_2007\_criteria-full.pdf
- US EPA (2007b) Aquatic Life Criteria—copper 2007 update. 16-Oct-2012. http://water.epa.gov/scitech/swguidance/standards/criteria/ aqlife/copper/
- US EPA (2007c) Training materials on copper BLM: data requirements. United States Environmental Protection Agency (US EPA), Office of Science and Technology, Standards and Health Protection Division. Washington, D.C., USA http://water.epa.gov/scitech/swguidance/standards/criteria/aqlife/copper/upload/2007\_04\_11\_criteria copper faq data-requirements.pdf
- Van Sprang PA, Verdonck FA, Van Assche F, Regoli L, De Schamphelaere KA (2009) Environmental risk assessment of zinc in European freshwaters: a critical appraisal. Sci Total Environ 407: 5373–5391
- Veltman K, Huijbregts MA, Hendriks AJ (2010) Integration of biotic ligand models (BLM) and bioaccumulation kinetics into a mechanistic framework for metal uptake in aquatic organisms. Environ Sci Technol 44:5022–5028
- Verschoor AJ, Vink JPM, de Snoo GR, Vijver MG (2011) Spatial and temporal variation of watertype-specific no-effect concentrations and risks of Cu, Ni, and Zn. Environ Sci Technol 45:6049–6056
- Verschoor AJ, Vink JPM, Vijver MG (2012) Simplification of biotic ligand models of Cu, Ni, and Zn by 1-, 2-, and 3-parameter transfer functions. Integr Environ Assess Manag 8:738–748
- Vijver MG, De Koning A, Peijnenburg WJ (2008) Uncertainty of water type-specific hazardous copper concentrations derived with biotic ligand models. Environ Toxicol Chem 27:2311–2319
- Villavicencio G, Urrestarazu P, Arbildua J, Rodriguez PH (2011) Application of an acute biotic ligand model to predict chronic

- copper toxicity to Daphnia magna in natural waters of Chile and reconstituted synthetic waters. Environ Toxicol Chem 30:2319–2325
- Vink JPM (2002) Measurement of heavy metal speciation over redox gradients in natural water-sediment interfaces and implications for uptake by benthic organisms. Environ Sci Technol 23:5130–5138
- Vink JPM (2009) The origin of speciation. Environ Poll 157:519–527
- Vink JPM, Verschoor A (2010) Biotic ligand models: availability, performance and applicability for water quality assessment. Deltares report 1203842, Utrecht, The Netherlands
- Vukosav P, Mlakar M, Cukrov N, Kwokal Z, Pižeta I, Pavlus N, Spoljarić I, Vurnek M, Brozinčević A, Omanović D (2014) Heavy metal contents in water, sediment and fish in a karst aquatic ecosystem of the Plitvice Lakes National Park (Croatia). Environ Sci Pollut Res 21:3826–3839
- Wang P, Zhou D, Kinraide TB, Luo X, Li L, Li D, Zhang H (2008) Cell membrane surface potential (psi0) plays a dominant role in the phytotoxicity of copper and arsenate. Plant Physiol 148:2134–2143
- Wang P, Kinraide TB, Zhou D, Kopittke PM, Peijnenburg WJ (2011) Plasma membrane surface potential: dual effects upon ion uptake and toxicity. Plant Physiol 155:808–820
- WFD-UKTAG (2012) Development and use of the copper bioavailability assessment tool (draft). Report SC080021/8a-a. Water Framework Directive United Kingdom Technical Advisory Group (WFD-UKTAG), SNIFFER, Edinburgh, Scotland, UK. http://www.wfduk.org/sites/default/files/Media/Copper M-BAT report UKTAG.pdf
- Worms IA, Wilkinson KJ (2007) Ni uptake by a green alga. 2. Validation of equilibrium models for competition effects. Environ Sci Technol 41:4264–4270
- Xiu ZM, Ma J, Alvarez PJ (2011) Differential effect of common ligands and molecular oxygen on antimicrobial activity of silver nanoparticles versus silver ions. Environ Sci Technol 45:9003–9008
- Zhou DM, Wang P (2011) A novel approach for predicting the uptake and toxicity of metallic and metalloid ions. Plant Signal Behav 6:461–465
- Zhou B, Nichols J, Playle RC, Wood CM (2005) An in vitro biotic ligand model (BLM) for silver binding to cultured gill epithelia of freshwater rainbow trout (Oncorhynchus mykiss). Toxicol Appl Pharmacol 202:25–37
- Zinc EU RAR (2010) European Union risk assessment report zinc metal. Office for Official Publications of the European Communities, Luxembourg. http://publications.jrc.ec.europa.eu/repository/handle/ JRC61245
- Zitko V, Carson WG (1976) A mechanism of the effects of water hardness on the lethality of heavy metals to fish. Chemosphere 5:299–303

